# **CIDAN INVESTMENTS LIMITED**



# WEEKLY MARKET REVIEW FOR WEEK ENDING March 24, 2023

#### MACROECONOMIC INDICATORS

MINEROECONOMIC INDICATIONS	
Q3, 2022 Real GDP Growth	2.9%
Average Real GDP Growth for 2022	3.5%
2023 Projected Real GDP Growth	2.8%
BoG Policy Rate	29.50%
Weekly Interbank Interest Rate	25.87%
Inflation for Feb, 2023	52.8%
End Period Inflation Target – 2023	18.9%
Budget Deficit (% GDP) – Nov, 2022	9.8%
2022 Budget Deficit Target (%GDP)	6.6%
Public Debt (billion GH¢) – Nov, 2022	575.7
Debt to GDP Ratio – Nov, 2022	93.5%

### **STOCK MARKET REVIEW**

The Ghana Stock Exchange closed higher for the week on the back of price increases by 2 counters. The GSE Composite Index (GSE-CI) gained 90.21 points (+3.33%) to close the week at 2,712.75 points, reflecting a year-to-date (YTD) gain of 14.69%. The GSE Financial Stocks Index (GSE-FI) however lost 44.43 points (-2.39%) for the week closing at 1,810.90 points, reflecting a YTD loss of 11.77%.

Market capitalization increased by 1.35% to close the week at GH¢68,382.45 million, from GH¢67,471.48 million at the close of the previous week. This reflects a YTD gain of 6.01%.

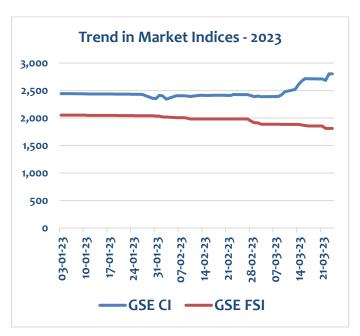
The week witnessed a total of 162,642,512 shares valued at GH¢149,027,836.40 changing hands, compared with 4,321,668 shares, valued at GH¢7,342,586.43 in the preceding week.

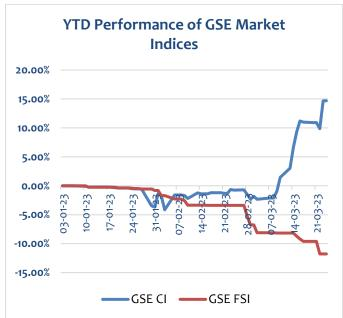
MTN dominated both volume and value of trades for the week, accounting for 99.29% and 97.32% of shares traded respectively.

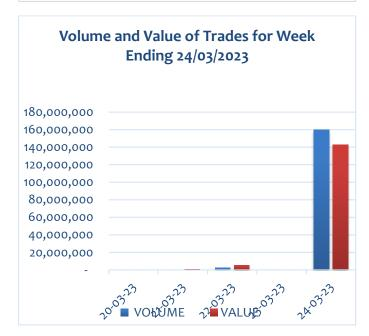
The market ended the week with 2 advancers and 3 laggards as indicated on the table below.

Price Movers for the Week					
Equity	Opening Price	Closing Price	Gain/Loss (%)		
MTNGH	1.2	1.3	<b>▲</b> 8.33%		
TOTAL	6.36	6.39	<b>▲</b> 0.47%		
FML	1.8	1.5	<b>▼</b> 16.67%		
SCB	19	17.1	▼10.00%		
GLD	244.6	234.07	<b>▼</b> 4.30%		

Source: Ghana Stock Exchange

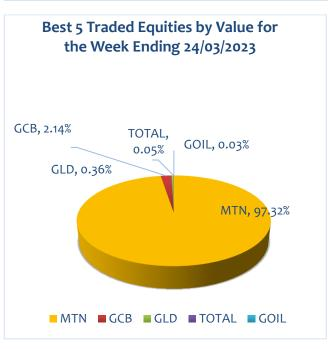


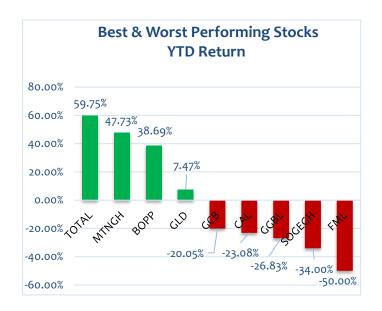












## **CURRENCY MARKET**

The Cedi was flat against the USD for the week. It traded at GH¢11.0141/\$, compared with GH¢11.0141/\$ at week open, reflecting w/w and YTD depreciations of 0.002% and 22.14% respectively. This compares with YTD loss of 15.55% a year ago.

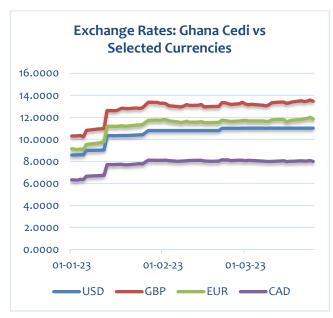
The Cedi meanwhile retreated against the GBP for the week. It traded at  $GH\c 13.4678\c 14.4678\c 14.4678$ 

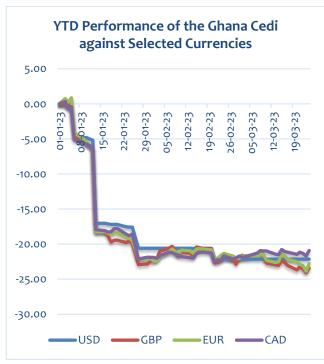
The Cedi also weakened against the Euro for the week. It traded at GH¢11.8429/€, compared with GH¢11.7499/€ at week open, reflecting w/w gain and YTD depreciations of 0.79% and 22.77% respectively. This compares with YTD loss of 12.61% a year ago.

The Cedi strengthened against the Canadian Dollar at week close. It opened at GH¢8.0184/C\$ but closed at GH¢7.9928/C\$, reflecting w/w and YTD depreciation of 0.32% and 20.90% respectively. This compares with YTD depreciation of 16.58% a year ago.

Weekly Interbank Foreign Exchange Rates					
Currency	Year	Week	Week	Change	YTD
Pair	Open	Open	Close	%	%
	01-01-22	20-03-23	24-03-23		
USD/GHS	8.5760	11.0141	11.0143	-0.002	-22.14
GBP/GHS	10.3118	13.4031	13.4678	-0.48	-23.43
EUR/GHS	9.1457	11.7499	11.8429	-0.79	-22.77
CAD/GHS	6.3222	8.0184	7.9928	0.32	-20.90

Source: Bank of Ghana





# **GOVERNMENT SECURITIES MARKET**

Government raised a sum of GH¢2,441.40 million for the week across the 91-Day, 182-Day and 364-Day Treasury Bills. This compared with GH¢3,879.28 million raised in the previous week.

The 91-Day Bill settled at 18.88% p.a from 18.53% p.a. last week whilst the 182-Day Bill settled at 21.44% p.a from 21.27% p.a. last week. The 364-Day Bill settled at 25.66% p.a from 26.82% p.a. last week.

The tables below highlight primary market activity at close of the week.

Security	Year	Previous	Current	WoW	YTD
	Open	Yield %	Yield %	Chg (%)	Chg (%)
	01-01-23	20-03-23	24-03-23		
91 Day TB	35.36	18.53	18.88	<b>▲</b> 1.89	<b>V</b> 46.62
182 Day TB	35.98	21.27	21.44	<b>▲</b> 0.79	<b>7</b> 40.41
364 Day TB	35.89	26.82	25.66	<b>7</b> 4.33	<b>▼</b> 28.50

Source: Bank of Ghana

The Ghana Market Summary					
	Current	Previous	Change		
Bid (GH¢' M)	2,441.89	3,895.83	₹37.32%		
Issuance (GHC' M)	2,441.40	3,879.28	₹37.07%		
Target (GH¢' M)	3,206	2,775	<b>▲</b> 15 <b>.</b> 53%		
Maturity (GHC' M)	1,878.51	2,641.95	<b>7</b> 28.90%		
Target coverage ratio	0.76	1.40	na		
Maturity coverage ratio	1.30	1.47	na		
Bid / Cover ratio	1.00	1.00	na		

Source: Bank of Ghana

#### **COMMODITY MARKET**

Oil prices rose about 2% to a one-week high, as the dollar slid to a six-week low after the U.S. Federal Reserve delivered an expected small rate hike while hinting that it was on the verge of pausing future increases. Brent futures traded at US\$74.59 a barrel, compared to US\$72.97 at week open, reflecting w/w gain and YTD loss of 2.22% and 13.18% respectively.

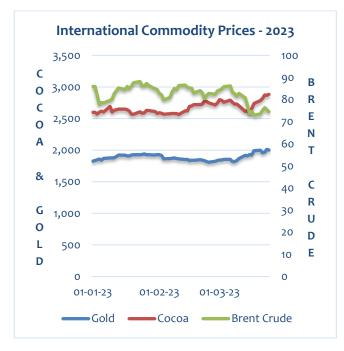
Gold futures notched a fourth straight weekly gain as fresh ructions in the U.S.-to-Europe banking crisis limited fallout from the dollar's rebound that weighed on the yellow metal. Gold settled at US\$2,001.70, from US\$1,990.20 last week, reflecting w/w and YTD appreciations of 0.58% and 9.61% respectively.

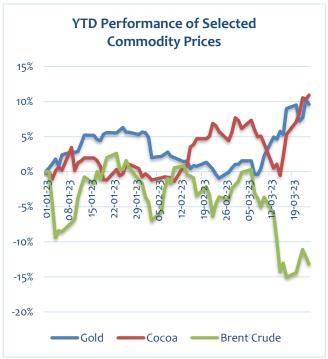
The price of Cocoa recorded an increase for the week. Cocoa traded at US\$2,884.00 per tonne on Friday, from US\$2,738.00 last week, reflecting w/w and YTD gains of 5.33% and 10.92% respectively.

# **International Commodity Prices**

Commodities	Year Open	Week Open	Week Close	Chg %	YTD %
Brent crude	01-01-23	20-03-23	24-03-23		
oil (USD/bbl)	85.91	72.97	74.59	▲ 2.22	<b>7</b> 13.18
Gold (USD/t oz.)	1,826.20	1,990.20	2,001.70	▲ 0.58	<b>▲</b> 9.61
Cocoa (USD/MT)	2,600.00	2,738.00	2,884.00	▲ 5.33	<b>▲</b> 10.92

Source: www.investing.com





# **BUSINESS TERM OF THE WEEK**

**Contribution Margin:** The Contribution Margin represents the revenue from a product minus direct variable costs, which results in the incremental profit earned on each unit of product sold.

Since the associated variable costs are accounted for, the contribution margin represents the remaining revenue left to pay for fixed costs and other non-operating expenses.

#### Source:

https://www.wallstreetprep.com/knowledge/contribution-margin/

### **ABOUT CIDAN**

CIDAN Investments Limited is an investment and fund management company licensed by the Securities & Exchange Commission (SEC) and the National Pensions Regulatory Authority (NPRA).

# **RESEARCH TEAM**

Name: Ernest Tannor

Email:etannor@cidaninvestments.com

Tel:+233 (o) 20 881 8957

Name: Moses Nana Osei-Yeboah

Email:moyeboah@cidaninvestments.com

Tel:+233 (0) 24 499 0069

### CORPORATE INFORMATION

CIDAN Investments Limited CIDAN House Plot No. 169 Block 6

Haatso, North Legon – Accra

Tel: +233 (0) 26171 7001/ 26 300 3917

Fax: +233 (0)30 254 4351

Email: info@cidaninvestmens.com
Website: www.cidaninvestments.com

**Disclaimer**The contents of this report have been prepared to provide you with general information only. Information provided on and available from this report does not constitute any investment recommendation.

The information contained herein has been obtained from sources that we believe to be reliable, but its accuracy and completeness are not guaranteed.